



**State Common Entrance Test Cell, Government of
Maharashtra**

**Online Registration For MAH-B.A./B.Sc. B.Ed.(Four Year
Integrated Course)-CET 2022**

User Manual

(For Technical Help Only)



+91-9028646040, +91-7066827093 (10:00 AM to 06:00 PM)



dhe.cetreg2022@gmail.com

Index

- 1 New Registration
- 2 Eligibility
- 3 Registration Details
- 4 Mobile Number and Email Address
- 5 Verify One Time Password
- 6 Registered Candidates Sign In
- 7 Candidature Type and Other Reservation Details
- 8 Category Details
- 9 Eligibility Qualification Details
- 10 Qualification Details
- 11 MAH-B.A./B.Sc. B.Ed.-CET 2022 Examination Details
- 12 Upload Photograph & Signature
- 13 Upload Required Document for Proof of Identity
- 14 Preview and Validate Application Form
- 15 Registration Fee Cart
- 16 Print Application form

New Registration

Click on the New Registration button to fill the Application form.

The screenshot displays the official website of the State Common Entrance Test Cell, Government of Maharashtra. The header includes the CET logo, the organization's name, and contact information. A navigation bar at the top lists links: Home, Important Dates And Schedule, Important Notices, Downloads, and Contact Us. On the left, a 'Login Links' sidebar provides options for Home, New Registration (For First Time Registration by the Candidate), Already Registered Candidate's Login, and Admin Login (For Official Use). The main content area features a prominent red 'IMPORTANT' banner. Below this, there are two buttons: 'New Registration' and 'Already Registered'. An 'Ongoing Events' section contains a table with two columns: 'Activity' and 'Schedule'. The 'Activity' column describes the online registration and confirmation process for the MAH-B.A./B.Sc. B.Ed.(Four Year Integrated Course)-CET 2022. The 'Schedule' column indicates that the schedule is to be announced later. At the bottom, there are sections for 'Important Notices' and 'News'.

| Activity | Schedule |
|--|--------------------------|
| Online Registration and Confirmation of Application Form for MAH-B.A./B.Sc. B.Ed.(Four Year Integrated Course)-CET 2022 Through Computer Connected to Internet on the Website http://cetcell.mahacet.org/ or https://www.mahacet.org/cetcell/ | To be announced later on |

Eligibility

General Condition: The candidate should be Indian National

Degree/Certificate: HSC & Equivalent

Special/Optional subject at HSC/Equivalent

1) Science Stream/Discipline: HSC Equivalent level as Special/Optional Subject

1) Mathematics 2) Life Sciences like Botany, Zoology, Chemistry, Physics

Minimum Marks: Minimum 50% Marks or Equivalent Grade etc. subjects studied as Optional/Special Subject at HSC or equivalent level for Open/General Category Candidate OMS/ All India Candidates and EWS Candidates

2) Arts Stream/Discipline:

- 2) Social Science including (History / Geography / Economics / Political Sciences / Psychology / Philosophy / Education / Library)
- 3) Humanity Sciences = Languages (including Indian, Modern, and Classical Languages and Literature*) studied as First Language and or Optional/Core/Literature Subject at HSC or equivalent level

Minimum Marks: Candidates with Minimum 45% Marks in Senior Secondary/+2 Level (HSC) or its Equivalent for SC, ST, DT-VJ, NT-1, N.T.-2, NT-3, OBC, SBC and SEBC category belonging to the State of Maharashtra Having Caste certificate, Caste Validity Certificate, and Non-Creamy Layer Certificate, if applicable.

Pre-Requisite for MAH-B.A./B.Sc. B.Ed.-CET 2022 / एमएच-बी.ए./बी.एससी. -

बी.एड.-सीईटी २०२२ परीक्षेसाठी पुर्वापेक्षित अट

| Pre-Requisite for MAH-B.A./B.Sc. B.Ed.-CET 2022 / एमएच-बी.ए./बी.एससी.-बी.एड.-सीईटी 2022 परीक्षेसाठी पुर्वापेक्षित अट | |
|--|---|
| <ol style="list-style-type: none">1. Candidate must have passed or appeared for HSC (12th/Equivalent Examination) from Arts/Science stream only.2. Candidates who have completed Graduation/ Post Graduation should not apply for this course.3. If they apply in spite of specific instructions in the Pre-Requisite and Information Brochure, the fees paid by them will not be refunded in any case and they will not be adjusted in any other CET.4. Maharashtra State Candidate MUST clearly mention the Category, in case of reservation (Such as- SC/ST/OBC/VJ/DT-NT(A)/NT(B)/NT(C)/NT(D)/SBC). Candidate must possess valid documents like Caste Certificate, Caste Validity Certificate and Non Creamy Layer Certificate as is applicable (valid up to 31st March 2023).5. Disabled candidates must have a certificate of at least 40% or more of disability.6. Fees :- For General Category Candidates from Maharashtra State, Outside Maharashtra State (OMS) Candidates : Rs.800/-7. Fees :- For Candidates of Backward class categories [SC/ST/OBC/VJ/DT- NT(A)/NT(B)/NT(C)/NT(D)/SBC Candidates form Maharashtra State] : Rs.600/-8. Please read the User Manual and information Brochure before filling the CBT (Computer Based Test) online registration form.9. Candidate should verify the application before finally submitting and making payment.10. The Applications Finally submitted and Application for which fees has been paid applications will not be edited. Hence candidates are advised to verify all the details filled in details before making payment and finally submitting the Application form.11. Candidates should use their active E-mail ID and Mobile Number for the registration. Candidate should keep their E-mail ID and Mobile Number active till the process of CET and Centralised Admission is over.12. Candidate is responsible for the information filled in and form finally submitted.13. Please do not share your Application No, Password and OTP with anybody.14. Please Use Good Quality Photograph, Signature and Document for Proof of Identity Images for Uploading.15. Candidates are advised to Visit official https://cetcell.mahacet.org/ website for latest Notifications.16. Candidate can use Only one Mobile No and E-mail ID for One Application Form.17. Candidates filling in application form will be considered to have read the instructions and Information Brochure. | <ol style="list-style-type: none">1. उमेदवाढाने फक्त कला / विज्ञान शाखेतील एचएससी (12 वी / समतुल्य परीक्षा) उत्तीर्ण किंवा दिसणे (appear) आवश्यक आहे.2. परीक्षापूर्वी / परीक्षेनंतर पदवी पूर्ण केलेल्या उमेदवाढांनी या कोर्ससाठी अर्ज करू नये.3. माहितीपुस्तकीतील सूचना अवगत असूनही उमेदवाढाने अर्ज केल्या असेल तर त्यांनी बदलेले शुल्क कोणत्याही परिस्थितीत परत मिळणार नाही असा इतर कोणत्याही अभ्यासक्रमाच्या सीईटीमध्ये समाविष्ट होणार नाहीत.4. सर्वोर्ण महाराष्ट्र उमेदवाढांनी महाविद्यालयातील उमेदवाढांनी स्वतःचा वर्ग स्पष्टपणे नमूद करावा. (अनुसूचित जाती / अनुसूचित जमाती / इतर मागास वर्ग / भटक्या व विमुक्त जमाती (बी.टी.-एन.टी.ए) / एन.टी.बी) / एन.टी.सी) / एन.टी.डी) / विशेष मागास वर्ग या उमेदवाढांकडे अपेक्षित संवर्गचे जात प्रमाणपत्र, जात वैधता प्रमाणपत्र आणि उमेदवार उच्चतर उच्च माध्यम गटासाठी मोहताज असल्याचे प्रमाणपत्र जे दिनांक 31 मार्च 2023 पर्यंत वैध आहे, असणे आवश्यक आहे.5. दिव्यांग उमेदवाढांजवळ दिव्यांगत्वाचे किमान 40 टक्के किंवा अधिक असे प्रमाणपत्र असणे आवश्यक आहे.6. शुल्क:- महाराष्ट्र राज्यातील शुल्का संवर्गातील उमेदवार व महाराष्ट्र राज्याबाहेरील सर्व संवर्गाच्या उमेदवाढांसाठी साधारण प्रमाणाच्या उमेदवाढांसाठी. (ओ.एस.एस.) रु.800/-7. महाराष्ट्र राज्यातील मागासवर्गीय घटनेतील उमेदवाढांसाठी (अनुसूचित जाती / अनुसूचित जमाती / इतर मागास वर्ग / भटक्या व विमुक्त जमाती (बी.टी.-एन.टी.ए) / एन.टी.बी) / एन.टी.सी) / एन.टी.डी) / विशेष मागास वर्ग रु. 600/-8. उमेदवाढांनी कृपया संगणक आधारित चाचणीचा ऑनलाईन नोंदणी अर्ज भरण्यापूर्वी माहिती पुस्तिका काळजीपूर्वीक वाचावी.9. ऑनलाईन भरलेल्या अर्ज काळजीपूर्वीक तपासून नंतरच अर्जचे शुल्क अदा करावे.10. एकदा ऑनलाईन शुल्क अदा केलेल्या अर्जात बदलेली माहिती उमेदवाढांचा दुर्लक्ष करत नाही आणि ती माहिती उमेदवाढांवर बंधनकारक राहील.11. ऑनलाईन अर्ज भरण्यासाठी उमेदवाढांचा स्वतःचा ब्रानावली क्रमांक आणि ईमेल आय डी असणे आवश्यक आहे. प्रवेश प्रक्रिया पूर्ण होई पर्यंत उमेदवाढाने स्वतःचा ब्रानावली क्रमांक आणि ईमेल आय डी बदलू नये.12. भरलेल्या आणि वेळी सादर केलेल्या माहितीसाठी उमेदवाढा जबाबदार आहेत.13. कृपया आपला ऑनलाइन नंबर, पासवर्ड आणि ओटीपी कोणत्याही देऊ नका.14. कृपया छायाचित्र, स्वाक्षरी आणि ओळखपत्र यांच्या प्रतीचे अपलोड करा.15. उमेदवाढांनी अधिक माहितीसाठी तसेच नवीन सूचनांकरीता https://cetcell.mahacet.org/ या अधिकृत संकेतस्थळा ला भेट द्यावी.16. एका अर्जासाठी उमेदवार फक्त एक मोबाइल नंबर आणि ई-मेल आयडी वापरू शकतो.17. अर्ज भरण्यापूर्वी उमेदवाढाने सूचना व माहिती पुस्तिका वाचली आहे असे समजण्यात येईल. |
| <input type="checkbox"/> I have read the above prerequisite conditions for applying for MAH-B.A./B.Sc. B.Ed.-CET 2022 and I confirm that I am satisfying these conditions and hence applying for the same by accepting the conditions which are binding on me. | |
| <div>I Accept and Proceed >>></div> | |

The Candidate is required to read the prerequisite conditions before applying for MAH-B.A./B.Sc. B.Ed.-CET 2022. Then click on the Check box to proceed Further.

Registration Details

Personal Details: fill in the details as filled below.

| | |
|---|---|
| Personal Details | |
| Candidate's Full Name उमेदवाराचे पूर्ण नाव (The Name filled in must match with SSC / HSC Equivalent Marks Memo / Certificate) | |
| Father's Name (First Name Only) वडिलांचे नाव | Mother's Name (First Name Only) आईचे नाव |
| Gender लिंग | Confirm Your Gender लिंग पुष्टी करा |
| Date Of Birth (DD/MM/YYYY) जन्म तारीख (दिनांक/महिना/वर्ष) | Religion धर्म |
| Region to which you belong? उमेदवार कोणत्या भागाचा रहिवासी आहे? | Mother Tongue मातृभाषा |
| Nationality राष्ट्रीयत्व | |

Permanent Address: Enter details as shown below.

If the Permanent and correspondence address of the candidate is the same then, the candidate needs to select “Yes” otherwise manually fill in the details.

Mobile Number and Email Address

One Time Password (OTP) will be sent to the mobile number given below for activation of your login. Kindly make sure that your mobile number is correct. This mobile number will be used for all future communications. Candidates can use one Mobile No for One Application Form.

The candidate has to enter the mobile and Email. (Candidate can use Only one Mobile No and E-mail ID for One Application Form.)

| | |
|--|---------------------------|
| One Time Password (OTP) will be sent to the mobile number given below for activation of your login. Kindly make sure that mobile number is correct. This mobile number will be used for all future communications. Candidate can use one Mobile No for One Application Form. | |
| Mobile No अभ्यासवली क्रमांक | E-Mail ID ई - मेल आयडी |

Choose Password

| | | |
|---|--------------------------|---|
| Choose Your Password संकेतशब्द निवडा | <input type="password"/> | * |
| Confirm Password संकेतशब्दाची पुष्टी करा | <input type="password"/> | * |
| Enter Security Pin Given Below (Case Sensitive) | | |
| Security Pin | 3 T WWB |  |
| Save & Proceed >>> | | |

Choose your Password as per the criteria shown in the text and enter the security Pin as shown. Click on the “Save and Proceed” button.

Verify One Time Password

To generate an Application ID Candidate, need to verify his/her registered mobile number. State CET Cell will send you a One Time Password (OTP) on Your Registered Mobile Number which contains the Verification code. Candidates need to enter the Received Verification Code as it is.

| | |
|--|-------------------------------------|
| Verify One Time Password | |
| Instructions : <ul style="list-style-type: none">State CET Cell will send you a One Time Password (OTP) on Your Registered Mobile Number to Verify Your LoginAfter receiving One Time Password (OTP), Please Enter It.After Verification of One Time Password (OTP), You can Proceed to Complete Your Activities. | |
| Enter One Time Password | <input type="text" value="911629"/> |
| Verify OTP | Resend OTP |

Application ID After Verification of OTP candidate will get System Generated Application No. As shown.

Instructions

Registered Successfully for MAH-B.A./B.Sc. B.Ed.-CET 2022

Application No. : 227444232

Important Instruction :

1. Please note down system generated Application No. and chosen Password for all future logins.
2. Candidate is advised not to disclose or share their password with anybody. CET Cell will not be responsible for violation or misuse of the password of a candidate.
3. Candidate can change his/her passwords after login, if desired.
4. Candidate should remember to log out at the end of their session so that the particulars of the candidate cannot be tampered or modified by unauthorized persons.
5. Candidate can reset Password using a verification code sent via text message (SMS) to Candidate's Registered Mobile No.
6. Application No. has been sent to Candidate's Registered Mobile Number.

Proceed to Complete Application Form >>>

Registered Candidates Sign In

Enter your Application No and Password to sign in to start filling out your application form.

Registered Candidates Sign In

Application No. :

Password :

Sign In

[I can't access my account ?](#)

Instructions :

1. The Candidate who is already registered should enter Application No. and Password.
2. Candidate should note down the Application No. and the Password in the diary and keep it in the safe custody.
3. In case candidate forgets his / her Application No. / Password, he / she can retrieve it by using "I can't access my account ?".
4. Candidate is advised NOT TO disclose or share their password with anybody. CET Cell will not be responsible for violation or misuse of the password of a candidate by anybody.
5. Only Authorised and Bonafide users are legally allowed to proceed further.
6. Your IP Address and other information will be captured for security reasons by the system.
7. You are deemed to have read and accepted the instructions when you proceed further.

Application Form Status/ Dashboard

| Step ID | Step Details | Status |
|---------|--|------------|
| Step 1 | Registration Details | Complete |
| Step 2 | Candidature Type and Other Reservation Details | Incomplete |
| Step 3 | Qualification Details | Incomplete |
| Step 4 | MAH-B.A./B.Sc. B.Ed.-CET Details | Incomplete |
| Step 5 | Upload Photo and Signature | Incomplete |
| Step 6 | Upload Required Document for Proof of Identity | Incomplete |
| Step 7 | Preview and Validate Information | Incomplete |
| Step 8 | Pay Registration Fee | Incomplete |
| Step 9 | Print Application Form | Incomplete |

Total 9 steps are required to complete the candidate to consider his/her application to confirm. Click on the “Incomplete” button to fill in the details.

Candidature Type and Other Reservation Details

(Type-A) a Candidate who is Domicile of Maharashtra or Born in Maharashtra,

or (Type-B) the Father or Mother of the Candidate is Domiciled in the State of Maharashtra,

or (Type-C) the Father or Mother of the Candidate is an employee of the Government of India or Government of India Undertaking who is posted and reported to duty in Maharashtra State before the last date for submitting the Application Form for CAP,

or (Type-D) the Father or Mother of the Candidate is an Employee of the Government of Maharashtra or Government of Maharashtra Undertaking,

or (Type-E) the Candidates passing HSC Examination or Equivalent Examination from a recognized institution from a disputed Maharashtra Karnataka Border Area and whose mother tongue is Marathi.

(2) All India Candidature. —The Candidates having Indian Nationality and having completed SSC and HSC or Equivalent Examination from Outside Maharashtra State belonging to all Categories are eligible under this category.

Candidature Type and Other Reservation Details

Candidature Type Details

Your Type of Candidature

Candidature Type : Maharashtra - Type A

(i) The candidate who have completed his/her Qualifying Examination (HSC or Equivalent Examination) from the recognised Board of India or Outside or from the Board or equivalent

(ii) The Candidate who is Domicile of Maharashtra and possess Domicile Certificate of Maharashtra the place of birth in Maharashtra.

on from the State of Maharashtra. **OR** Candidate passing (HSC or Union or by the State Government which is in Maharashtra.

born in Maharashtra and possess Birth certificate mentioning

Category Details

Only Maharashtra Candidates are asked to give information of category. Select your caste based on your caste respective required document list will be displayed. Where you need to provide the status of respective documents.

| Category Details | |
|---|------------------------|
| Category of Candidate आपला जात संवर्ग निवडा | NT 1 (NT-B) ▼ * |
| Select Caste to Which You Belong आपल्या जातीचे नाव निवडा | -- Select Caste -- ▼ * |
| Do you possess Caste Certificate आपल्याकडे जात प्रमाणपत्र आहे का? | -- Select -- ▼ * |
| Do you possess Caste / Tribe Validity Certificate जात / जमात वैधता प्रमाणपत्राची स्थिती निवडा | -- Select -- ▼ * |
| Do you have Non Creamy Layer Certificate valid up to 31 March 2023? उन्नत / प्रगत गटात नोंदत असलेल्या प्रमाणपत्राची स्थिती निवडा | -- Select -- ▼ * |

Available: If the candidate possesses the original copy of the document, then he/she can select document status as "Available".

Applied but Not Received

If the Candidate is applied to get the original document in such a case, then he/she can select document status as "Applied but Not Received" and fill in the details.

Not Applied

If the candidate does not possess the original document or applied to get the original copy in such case, he/she can select document status as "Not Applied"

| Category Details | |
|---|------------------------|
| Category of Candidate आपला जात संवर्ग निवडा | NT 1 (NT-B) ▼ * |
| Select Caste to Which You Belong आपल्या जातीचे नाव निवडा | -- Select Caste -- ▼ * |
| Do you possess Caste Certificate आपल्याकडे जात प्रमाणपत्र आहे का? | Available ▼ * |
| Caste Certificate No | MAR/10/2022 * |
| Do you possess Caste / Tribe Validity Certificate जात / जमात वैधता प्रमाणपत्राची स्थिती निवडा | Available ▼ * |
| Do you have Non Creamy Layer Certificate valid up to 31 March 2023? उन्नत / प्रगत गटात नोंदत असलेल्या प्रमाणपत्राची स्थिती निवडा | Not Applied ▼ * |

Person With Disability Details

If the candidate has a Disability, then the candidate has to select “Yes” from the drop to apply for a PWD reservation (at least a 40% benchmark disability required). As per the disability type, Scribe and Time option will be either selectable or auto froze or Not Applicable will be displayed.

| Person With Disability Details | |
|---|--|
| Are you Person With Disability ? आपण दिव्यांग व्यक्ती आहात का? | Yes <input type="button" value="v"/> |
| Type of Disability दिव्यांग प्रकार निवडा | Leprosy Cured Person <input type="button" value="v"/> * Minimum 40% benchmark disability required. |
| Do you Require Scribe ? आपल्याला मदतनीस ची गरज आहे का ? | -- Select -- <input type="button" value="v"/> |
| Do you Require Extra Time ? आपल्याला अतिरिक्त वेळ हवा आहे का? | -- Select -- <input type="button" value="v"/> |

Minority Details

IF a candidate belongs to any minority, then select “Yes” otherwise Select “No”.

| Minority Details | |
|---------------------------------------|--|
| Do You belongs to Minority Category ? | <input type="radio"/> Yes <input type="radio"/> No |

Eligibility Qualification Details

To complete the application form candidate must be 10+2 exam passed or appeared to became eligible.

| Eligibility Qualification Details | |
|-----------------------------------|--------------------------------------|
| Eligibility Qualification | HSC <input type="button" value="v"/> |

Qualification Details

To add qualification details candidates are required to click on the “Add Qualification” Button and Ass “SSC” and HSC” details and click on the “Save and Next” button.





Qualification Details

Qualification * :
SSC
Add Qualification

No Records Found

Save & Next

Qualification Details

| Action | Qualification | Specialization | Board / University | Percentage | Class | Passing Month-Year |
|---|---------------|----------------|---|------------|-------------|--------------------|
|   | SSC | -- | Central Board of Secondary Education, Delhi | 83.33 | Distinction | January-2014 |
|   | HSC | Science | Central Board of Secondary Education, Delhi | APPEARING | APPEARING | APPEARING |

Save & Next

MAH-B.A./B.Sc. B.Ed.-CET 2022 Examination Details

Candidates need to select at least 3 different nearby exam canters from the given list.

MAH-B.A./B.Sc. B.Ed.-CET 2022 Examination Details

Specify Preferences for MAH-B.A./B.Sc. B.Ed.-CET 2022 Examination Center

Note :

1. Candidate to note centers given in the options may not be available if the infrastructure is not available for conducting computer based Test. In such case the candidate will be shifted to the centre of the next choice.

Select Examination Center at Preference Number 1

Kolhapur

Select Examination Center at Preference Number 2

Mumbai City

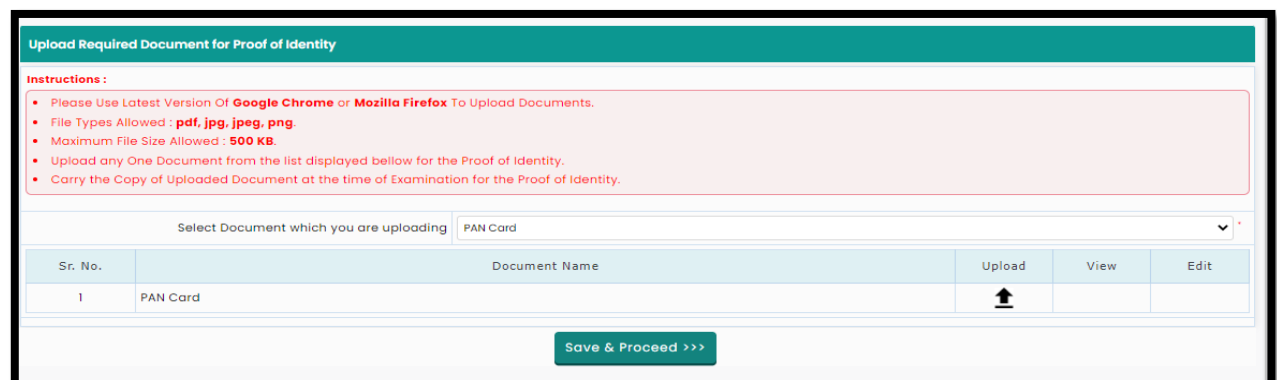
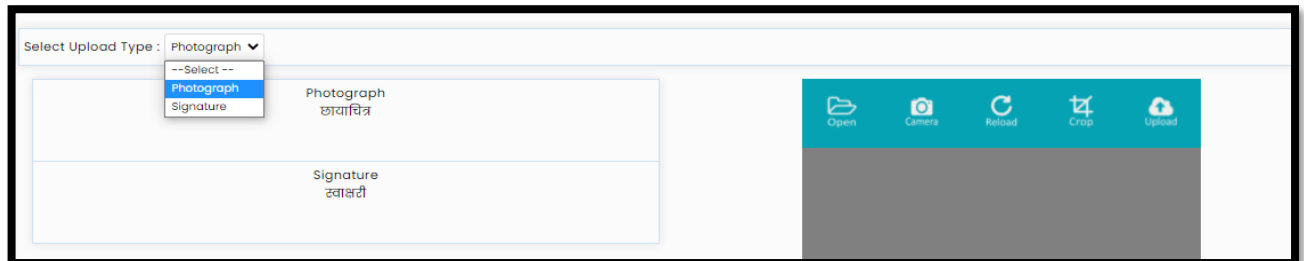
Select Examination Center at Preference Number 3

Nashik

Save & Proceed >>>

Upload Photograph & Signature

To upload photo and signature click on Select Upload Type to choose upload type.




Upload Required Document for Proof of Identity

Instructions :

- Please Use Latest Version Of **Google Chrome** or **Mozilla Firefox** To Upload Documents.
- File Types Allowed : **pdf, jpg, jpeg, png.**
- Maximum File Size Allowed : **500 KB.**
- Upload any One Document from the list displayed bellow for the Proof of Identity.
- Carry the Copy of Uploaded Document at the time of Examination for the Proof of Identity.

Select Document which you are uploading PAN Card

| Sr. No. | Document Name | Upload | View | Edit |
|---------|---------------|--|------|------|
| 1 | PAN Card |  | | |

Save & Proceed >>>

Candidates can upload the Saved photo or take Photo using a Mobile or Inbuild Camera. To upload a photo (Saved filed) click on the Open button to upload. Select the photo or Signature.



Similarly, the Candidate needs to change the upload type and navigate the signature and upload.

Upload Required Document for Proof of Identity


The Candidates must remember that Ration Card and Learner's Driving License is not valid ID proof for the Examination and Soft Copies and Colour Xerox of the Identity Cards mentioned above are not allowed. The Candidates bringing photocopies and soft copies of the identity card will not be allowed for the Examination.

Select the Identity proof type and upload the document and click on "Save and Proceed" button for the next step.

Preview and Validate Application Form

In this, the candidate needs to validate the entered information before proceeding towards final submissions.

If the candidate wants to change the information, then he/she should click on the Edit button as highlighted below



| Preview and Validate Application Form | | | |
|--|-----------------------|-------------------------------------|-------------------|
| Application No. : 227444232 | | | |
| Registration Details  <- Click Here to Edit | | | |
| Candidate's Full Name | | RATHOD LAXMAN CHANDRASHEKHAR | |
| Father's Name | CHANDRASHEKHAR | Mother's Name | SANGEETA |
| Gender | Male | Date of Birth | 15/10/1994 |
| Religion | Hindu | Region | Rural |
| Mother Tongue | Marathi | Nationality | Indian |

After Validation, if all the details filled in by the candidate are correct and final then the candidate should click on the “Proceed for Payment” button as shown below, for payment.

Note :
1. Candidate to note centers given in the options may not be available if the infrastructure is not available for conducting computer based Test. In such case the candidate will be shifted to the centre of the next choice.

| | |
|---|-------------|
| Examination Center at Preference Number 1 | Kothapur |
| Examination Center at Preference Number 2 | Mumbai City |
| Examination Center at Preference Number 3 | Nashik |

Photograph and Signature <- Click Here to Edit

| Photograph | Signature |
|---|---|
|  |  |

Document Uploaded <- Click Here to Edit

| Sr. No. | Document Name |
|---------|---------------|
| 1. | PAN Card |

[Proceed for Payment >>>](#)

Self-Confirmation

To proceed towards payment, click on “Yes” as shown below.

Self Confirmation

Note : Please check the details filled in the Application Form carefully before making the Payment. After making Payment, you will not be able to make any Changes in the Application Form Details.

Are you sure to Proceed to Payment ?

[Yes](#) [No](#)

Registration Fee Cart

Registration Fee Cart

Details of Candidate on which Fees is Decided

| | | | |
|-------------------|----------------------|------------------|------|
| Candidature Type | Maharashtra - Type A | | |
| Original Category | Open | Category for CET | Open |

Fees Details

| | |
|--|-------|
| Total Registration Fee Required to Pay(₹) | 800/- |
| Online Registration Fee Paid (₹) | 0/- |
| Remaining Online Registration Fee to be Paid (₹) | 800/- |

Note : Following Payment has not been done. Select the Fee Type(s) for which you want to pay the fee.

Select the Fee Type to Make Payment & Click On "Proceed To Payment >>>" Button.

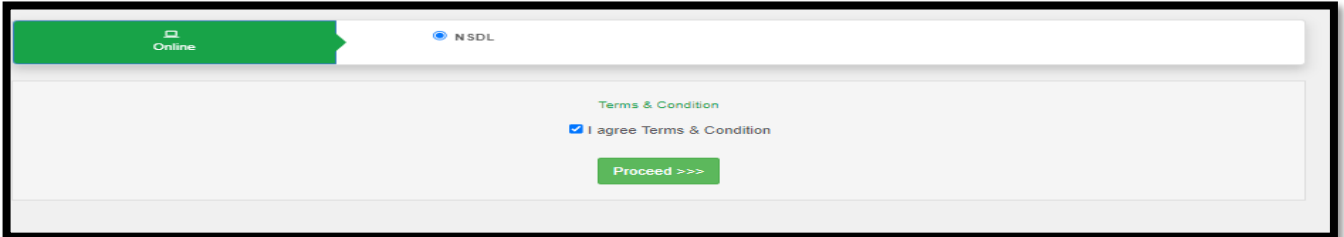
| Select | Fee Type | Fee Amount(₹) |
|-------------------------------------|------------------|---------------|
| <input checked="" type="checkbox"/> | Registration Fee | 800 |
| Total Fee(₹) | | 800.00 |

[Proceed To Payment >>>](#)

As per the Information filled by the Candidate, the applicable Application Fee will be displayed to the candidate which is required to be paid. To pay the application fee click on the “Proceed to Payment button.

Payment Mode Selection

To pay the Application Fee the Candidates needs to Select “NSDL” as shown below Select Payment the mode and pay the application fee to confirm the application form.

A screenshot of a web application interface for payment mode selection. At the top, there is a green bar with the word "Online" and a right-pointing arrow. To its right, a radio button is selected next to the text "NSDL". Below this, the text "Terms & Condition" is displayed in green. Underneath, there is a checkbox with a blue checkmark and the text "I agree Terms & Condition". At the bottom center, there is a green button with the text "Proceed >>>".

Print Application form

After successful payment candidate can take the printable copy of application form.